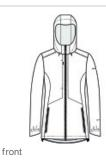
Eddie Bauer

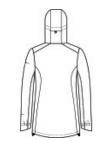


## Eddie Bauer<sup>®</sup> Ladies WeatherEdge<sup>®</sup> Plus Jacket EB561

Fully seam-sealed and engineered from extremely w aterproof, breathable 10K/10K fabric, this jacket helps ensure warmth and comfort-no matter what Mother Nature serves up. Designed with stretch, it features exclusive WeatherEdge Plus and  $\operatorname{StormRepel}^{\textcircled{R}}$  durable water-repellent (DWR) technology for unparalleled protection against rain, snow, sleet and hail. Adjustable hood with locking draw cord, w aterproof front molded zippered pockets, decoration access pocket. Full-length interior storm flap. Front and back seaming for a flattering fit. Adjustable locking draw cord hem. Contrast Eddie Bauer heat transfer logo at left shoulder. Contrast WeatherEdge Plus heat transfer logo on left cuff. Made of 92/8 poly/spandex with 100% polyester lining. CARE INSTRUCTIONS

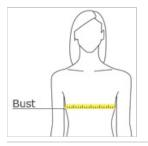
Machine Wash Cold Separately Or With Like Colors. Only Non-Chlorine Bleach When Needed. Tumble Dry Low. Do Not Iron.





back

HOW TO MEASURE



## BUST

Measure under the arm and around the fullest part of the bust with arms dow n, keeping tape horizontal.

## SIZE CHART

	XS	S	М	L	XL	2XL	3XL	4XL
Size	2	4/6	8/10	12/14	16/18	20/22	24/26	28/30
Bust	32-33	34-35	36-37	38-40	41-43	44-46	47-49	50-52

## COLOR INFORMATION



PMS BLACK C



PMS 7540C