PORT AUTHORITY.



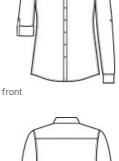
Port Authority [®] Ladies Everyday Plaid Shirt. LW670

With a traditional buffalo check pattern, the lightw eight feel of poplin fabric and durable Easy Care features, this shirt is something you will want to wear every day.

- 4.6-ounce, 60/40 cotton/poly
- Bias cut on back yoke
- Open collar
- French front
- Bias cut on center front placket
- Pearlized buttons
- Roll sleeves with bias-cut button tabs .
- Curved shirt tail hem

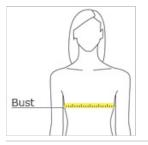
CARE INSTRUCTIONS

Machine w ash cold w ith like colors, only non-chlorine bleach id needed, tumble dry low, warm iron if needed.





HOW TO MEASURE



BUST

Measure under the arm and around the fullest part of the bust with arms dow n, keeping tape horizontal.

SIZE CHART

	XS	S	М	L	XL	XXL	3XL	4XL
Size	2	4/6	8/10	12/14	16/18	20/22	24/26	28/30
Bust	32-34	35-36	37-38	39-41	42-44	45-47	48-51	52-55

COLOR INFORMATION

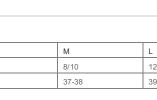




PMS COOL GRAY 10C







Rich Red PMS 207C

